

Michigan Developmental Disabilities Institute Ann Carrellas, PhD, LMSW June Malachowski, LMSW August 1, 2019

**Using and Sharing NCI** 

Data in Michigan

**Community Service** 

Education

Research

Dissemination



### MI-DDI

- MI-DDI and MI-LEND
- Partners: State of Michigan DD Services, DD Council, MPAS, local CMH organizations, advocacy organizations (Arc, local NOFAS, )
- Partnership with the Michigan Department of Health and Human Services (MDHHS) through a contract with Health Services Advisory Group to do NCI as a quality management tool





### NCI Overview--Michigan

- Michigan has been involved since 2012
- Adult In Person Survey to present time
- Family/Guardian Survey 500+ respondents a year by mail until 2016
- Adult Consumer Survey
  - 2015 410
    2016 435
    2017 508
    2018 650
  - o 2019 662





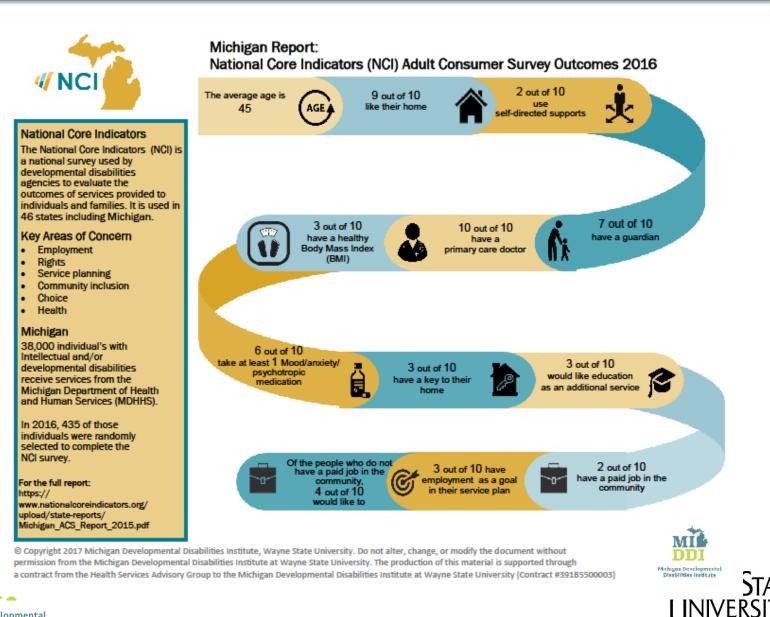
### Sharing Results with Stakeholders

- DD PIT Developmental Disabilities Performance Improvement Team: collaboration of state, local CMHs, providers, advocacy organizations
- NCI Stakeholders: Developed infographic fliers with key data points to give to survey participants, staff, family members, other interested parties each year
- Conference presentations: Michigan Association for Evaluation, Community Mental Health Board Association of Michigan, Annual Michigan DD Conference





# Infographic Handout



STATE

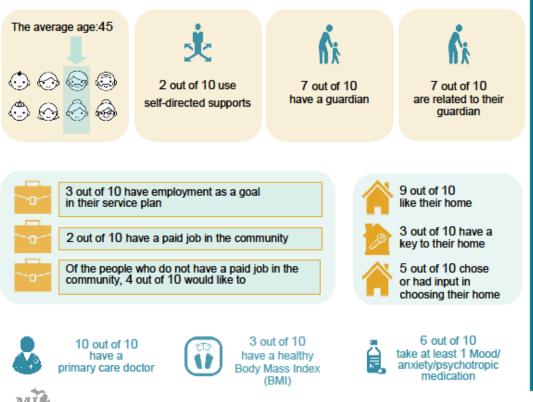
Michigan Developmental Disabilities Institute

-

## Infographic Handout



Michigan Report: National Core Indicators (NCI) Adult Consumer Survey Outcomes 2016



#### National Core Indicators

The National Core Indicators (NCI) is a national survey used by

developmental disabilities

agencies to evaluate the

outcomes of services provided to individuals and families. It is used in 46 states including Michigan.

#### Key Areas of Concern

- Employment
- Rights
- Service planning
- Community inclusion
- Choice

•

.

- Health
- Safety

#### Michigan

38,000 individual's with Intellectual and/or developmental disabilities receive services from the Michigan Department of Health and Human Services (MDHHS).

In 2016, 435 of those individuals were randomly selected to complete the NCI survey.

For the full report: https:// www.nationalcoreindicators.org/ upload/state-reports/ Michigan\_ACS\_Report\_2015.pdf

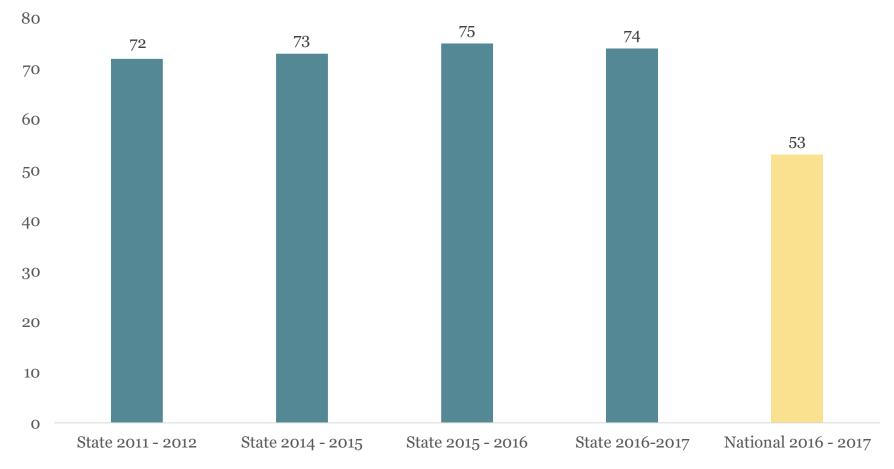


© Copyright 2017 Michigan Developmental Disabilities Institute, Wayne State University. Do not alter, change, or modify the document without permission from the Michigan Developmental Disabilities Institute at Wayne State University. The production of this material is supported through a contract from the Health Services Advisory Group to the Michigan Developmental Disabilities Institute at Wayne State University.



### Demographic Characteristics of Adults with I/DD (%)

Has a Guardian





### Choices (Had choice or input in choosing, % said Yes)

Variable	State 2011 – 2012 N=407	State 2014 – 2015 N=410	State 2015 – 2016 N=435	State 2016- 2017 N=505	National 2016 – 2017 N=21,382
Home	50	56	54	46	53
Home Staff	56	49	58	52	64
Roommate	37	33	37	30	41
Job	77	89	84	83	86
Day Activity	61	66	64	62	62
Daily Schedule	76	83	87	83	82
How to Spend Free Time	86	95	94	94	91
How to Spend Money	82	90	87	87	86
Case Coordinator	63	55	74	88	85





## Michigan Considerations for Using NCI Data

- **1. Supported Decision Making**-because of the high rates of guardianship in Michigan, the DD Council developed a Supported Decision Making project to train people around the state to use SDM in the daily lives of people with IDD
- 2. Home and Community Based Servicesdeveloping a crosswalk between NCI and HCBS variables to validate data
- **3. Community of Practice**-analyzing NCI data to inform Michigan's CoP on cultural and linguistic competence in service delivery









### www.ddi.wayne.edu



